									_
1	2	3	4	5	6	7	8	9	10

> MECHANICAL COMPONENTS ASSEMBLY <

Α

В

С

D

-

Е

F

G

Н

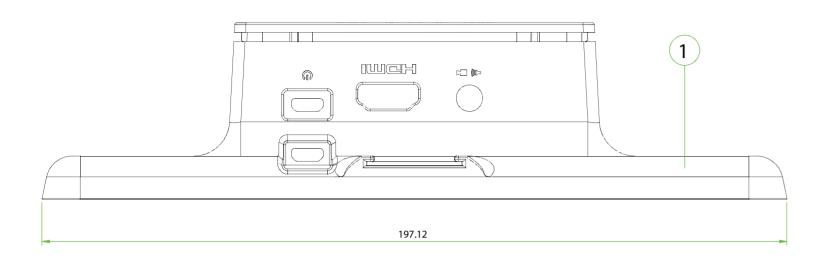
K

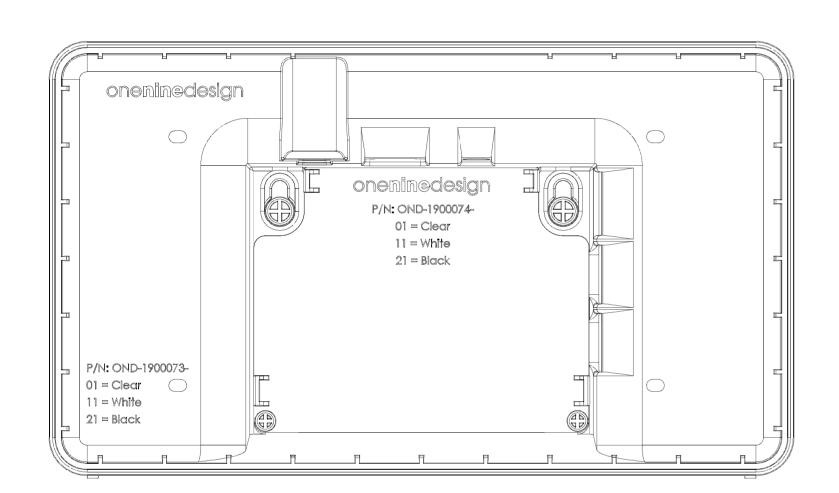
1

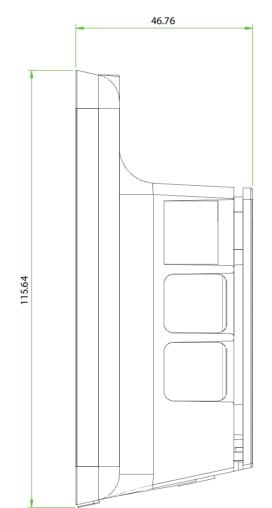
2

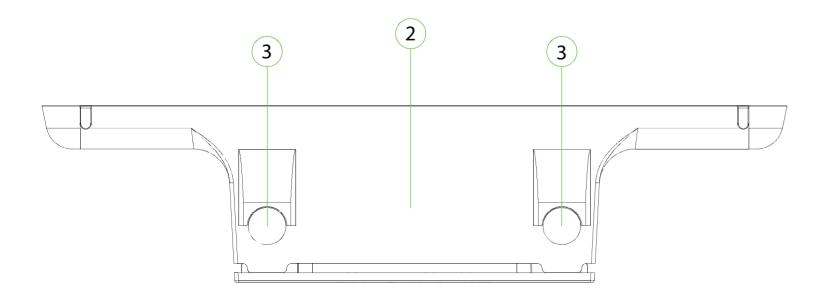
No.	Component Description	Qty	Part Number
1	Screen case moulding	1	OND-1900073-**
2	Rear cover moulding	1	OND-1900074-**
3	Adhesive rubber foot	2	OND-1900008-01

NOTE: ** The individual moulding colour will match the assembly colour suffix.









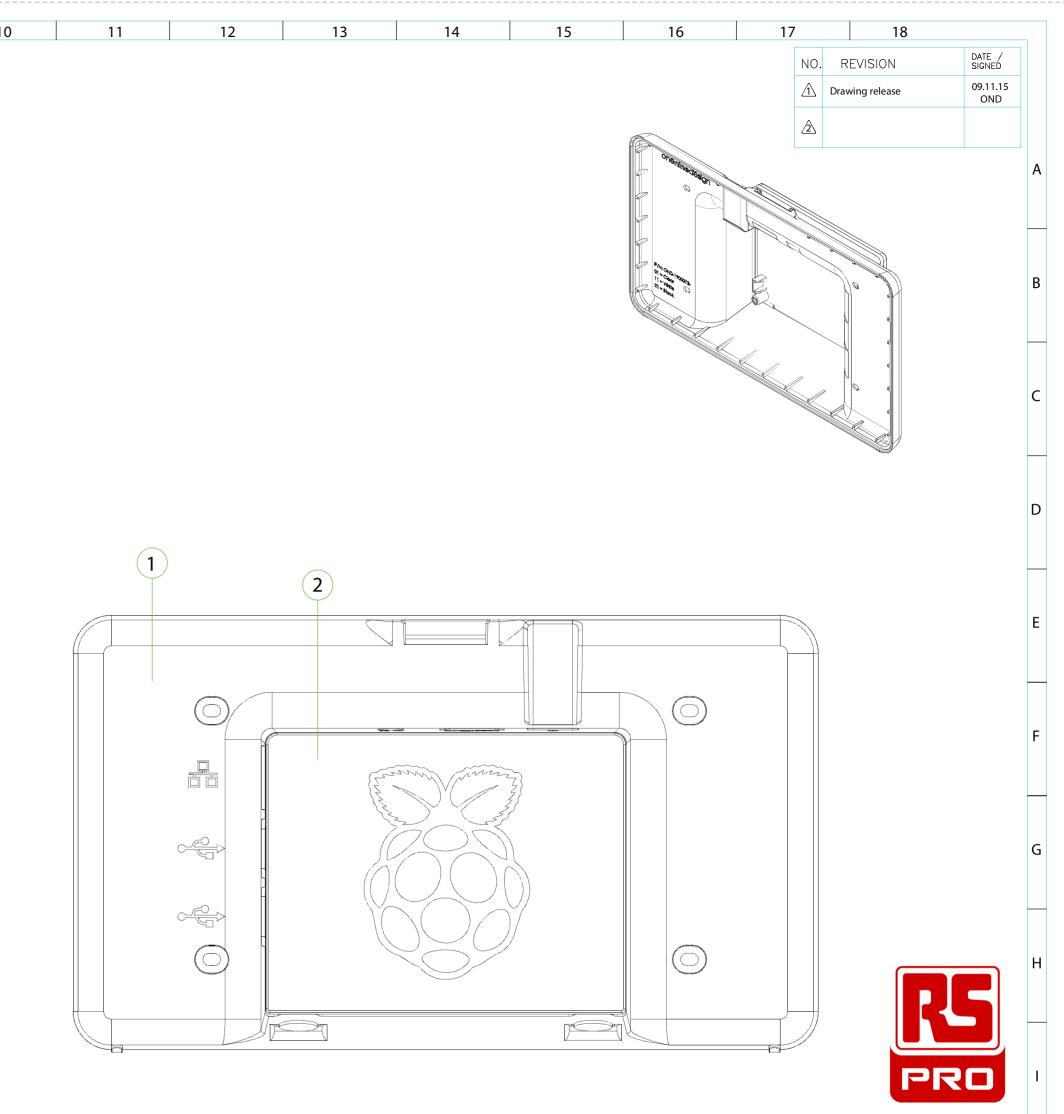
4

5

6

10

9



Suffix	Component Description	Comment	
-01	Case Assembly - Colour = CLEAR		J
-11	Case Assembly - Colour = WHITE		
-21	Case Assembly - Colour = BLACK		

REFER TO 3D CAD DATA FOR TOOL MANUFACTURE

R oHS Compliant: Parts on this document must comply with the requirements and procedures specified in the RoHS compliant hand book - www.rohs.gov.uk

GENER	GENERAL TOLERANCE				
DIM'N		TOL. ±			
0 → 6		0.08			
7 → 3	0	0.1			
31 →	120	0.2			
121 🗝	300	0.3			
301 -	× 600	0.4			
601 -	> 1200	0.5			
12	3				
		-			

11